## sedus



Add-on and side tables

Product overview



### Who we are and what we do



Sedus Stoll AG was founded in 1871 and is one of the leading European manufacturers of office solutions. The product range includes seating furniture, such as swivel and visitor chairs, as well as office, conference and contract furniture - all "Made in Germany".

The company headquarters is located in Dogern on the High Rhine in southern Germany. Another production site is in Geseke, North Rhine-Westphalia. Sedus is a company with a long tradition and 150 years of company history that has repeatedly set standards in terms of ergonomics, manufacturing processes and sustainability. As a synonym for innovation, technology and aesthetics, Sedus constantly enriches the "office world" with new product ideas and contemporary concepts. Sedus puts a strong focus on current trends and changes in the world of work. New organisational structures and forms of work require flexible, aesthetic furnishings and custommade solutions that enhance collaboration, communication and movement. A particular emphasis is placed on the health and well-being of the users.

For further information, please visit www.sedus.com.

With our solutions, we support people in expressing their genius at work.



DIN 150 50001 150 9001 150 14001



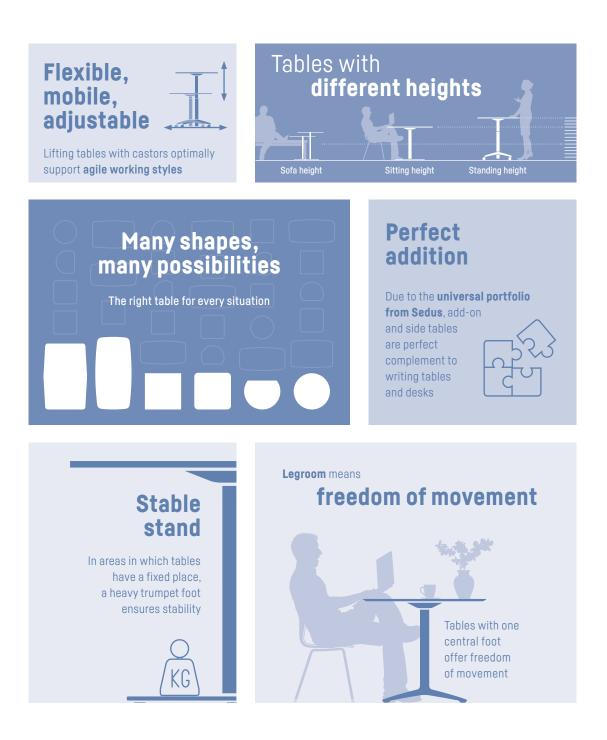






PRODUCT OVERVIEW

### Add-on and side tables











top: meet bistro table at sitting height

left: se:assist height-adjustable sitting/standing table with castors

right: meet table at sitting height with a star base

right: sweetspot table at sofa height

### ADD-ON AND SIDE TABLES

### Tables for every occasion

It doesn't always have to be the classic desk: Sometimes you just need a table that will fit into a small niche, that can be used as a practical storage surface or one that can be flexibly and quickly moved. To make sure that the right table is available for every occasion, Sedus offers a wide range of add-on and side tables. Compact and spacious, round and square, low and high: A variety of shapes and designs rather it possible to complement any sitting area with the right table.



Tables at sofa height for reception and lounge areas



Tables at sitting height for lounge, bistro and cosy workspaces



Tables at standing height for intermediate areas, bistro and cosy workspaces



Tableau tables for temporary workstations in intermediate and lounge areas

### Everything at hand

In reception areas, cosy lounge corners or niches, side tables are particularly important as spaces to put things down. The low height is ideal for placing drinks or documents for a short time. Side tables complement the overall appearance and create a harmonious atmosphere in any room, even if, for example, it is furnished with decorative elements.





top right: se:works side table at sofa height





bottom left: sopha table with adjustable legs

bottom centre: sweetspot table at sofa height with a star base

> bottom right: height-adjustable se:works assistant




#### se:tea

- Height: 420, 490, 560 mm
- Table top and base in black metal
- Available individually or as a set

se:works side tables are also available with cosy wooden legs

6 | Add-on and side tables











### sopha table

- Height: 425 mm
- With a storage compartment
- Adjustable legs



### sweetspot table

- Height: 425 or 435 mm
- Table top: circular or square
- Star base



### se:works side table

- Height: 380 mm
- Three widths
- Adjustable legs in aluminium or wood



### se:works assistant

- Height: 680 or
   470–775 mm (adjustable)
- Table top: circular
- Slim star base
- Compact size







top: se:works table with a trapezoidal table top with a trumpet foot; in the background meet bistro table at sitting height

bottom left: meet table at sitting height with a star base

bottom right: se:works table with a trumpet foot

### TABLES AT SITTING HEIGHT

# Sitting together made easy



The meet table and se:assist products are ideal for a small get-together, as bistro or work tables. They invite people to get together spontaneously. Depending on the requirements, round, square or trapezoidal table tops are available. The functional design with a trumpet foot or star base allows for generous legroom.



#### se:assist add-on table

- Height: 740 mm
- Table top: circular bevelled
- Round trumpet foot
- · Ideal as an extension of the desk
- Matches any desk due to a wide variety of colours and surfaces



For height-adjustable desks, an additional spacer is available for the foot. It ensures that a safety clearance of at least 25 mm between the table top of the extension table and the desk is maintained.



se:assistHeight: 740 mm

- Table top: circular
- Trumpet foot



meet table
• Height: 680, 690, 730 and 740 mm

- Height, 060, 090, 750 and 740 mm
- Table top: circular or square
- $\cdot$  Star base with glides

Over 30 colours and wood decor patterns are available for most desktops.



### se:assist boat-shaped

- Height: 740 mm
- Table top: boat-shaped
- Round trumpet foot



se:works table with a trapezoidal table top

- Height: 680 mm
- Table top: trapezoidal
- Square trumpet foot



### Perfectly placed

Would you like to get together and have a moment to share your ideas? It's not a problem with the tables at standing height. Whether used as a regular meeting place or for spontaneous discussions, high tables promote more movement and are ideal for short team meetings. In case things do take longer, bar chairs or leaning aids provide a seating option.







#### meet table (foldable)

- Height: 1120 and 1130 mm
- Table top: circular
- Foldable to save space
- Optional: connecting panel for quick table extension



top: meet bistro table with a star base

bottom: se:assist height-adjustable sitting/standing table with castors







### meet table

- Height: 1110 mm
- Table top: circular or square
- Star base



### se:assist

- Height-adjustable: 720 1160 mm
- Adjustable with gas spring
- Table top: circular
- Stable trumpet foot



### se:assist

- Height-adjustable: 740–1180 mm
- Adjustable with gas spring
- Table top: circular or square
- Star base with castors







The mobile single tables of the se:works assistant extend the scope of the sofa. The flat frame base makes it easy to move around. Thanks to an integrated gas lift the height can be freely adjusted.



# The smallest workstation

With their compact dimensions, tableau tables fit into small corners or serve as a perfect complement to armchairs and sofas. They offer enough room to put something down and, at the same time, take up very little space. As temporary workstations, the se:works assistant and sweetspot side tables can also be easily moved and rearranged as needed.

### BRING ON THE COLOUR

Bring colour into your office with the new frame colours sand beige, fjord green and cayenne red. You will find all colours in the overview on Page 14/15.



### se:works assistant

- Height: 680 or 470–775 mm (adjustable)
- Table top: circular
- Compact size



### sweetspot side table

- Height: 680 mm
- Star base with glides
- Table top: circular Ø 400 mm, with or without grip hole
- The leg frame makes it possible to sit very close to the seating furniture



### Countless possibilities

1. Table top shapes	Circular						
	Ţ			$\downarrow$	Ţ	$\mathbf{X}$	Ţ
	$\bigcirc$	$\bigcirc$	eszelettere a				
2. Frame	fixed	lifting <sup>1</sup>	lifting <sup>1</sup> /fixed	fixed	lifting	fixed	fixed
	round trumpet foot	round trumpet foot	star base with 3 legs	star base with glides	star base with castors²	adjustable legs	round trumpet foot
3. Height in mm							
Sofa height				425 435			420 490 560
Sitting height	680 (only for ø 1000, 1200) 740	720 - 1160	470 - 775 680	680 690 730 740	_ 740-1180		
Standing height				1110 1120		1120 1130	
4. Table top size in mm							
	0 800 0 900 0 1000 0 1200 0 1400 0 1600	@ 800 @ 900 @ 1000	ø 500	0 700 0 800 0 900 (only for the heights: 680, 690, 730, 740)	ø 800 ø 900	Ø 600 Ø 700	ø 450
5. Accessories							
Power and data cabling	•	-	-	-	-	-	-
Cable tray (650 mm)	-	-	-	_	-	-	-
6. Leg frame colours							
	clear white white aluminium black For a height of 680: cayenne red fjord green sand beige	clear white white aluminium black	clear white black For a height of 680: cayenne red fjord green sand beige	clear white white aluminium black chrome-plated polished cayenne red fjord green sand beige	clear white white aluminium black polished	chrome- plated	black
7. Surface colours							
Sedus veneer and melamine collections	•	•	only pure white or black	•	•	•	-
8. Table series							
	se:assist, se:works table	se:assist	se:works assistant	sweetspot table, meet table	se:assist	meet table	se:tea

	Semi-circular	Boat-shaped	Trapezoidal	Angular/square			
	(add-on table)						
Z	6	00		+	· .	1.1	
		$\bigcirc \bigcirc$		$\searrow$	$\sim$	× /	
fixed	fixed	fixed	fixed	fixed	lifting <sup>1</sup>	fixed	fixed
star base with glides	round trumpet foot	2 round trumpet foot	square trumpet foot	star base with glides	star base with castors <sup>2</sup>	adjustable legs	adjustable legs
				425 435		380	425
680	740	740	680	680 690 730 740	740-1180		
				1110 1120	740 1100		
ø 400	Ø 1000 (800) <sup>4</sup> Ø 1100 (900) <sup>4</sup> Ø 1200 (1000) <sup>4</sup>	2000 x 1000 2400 x 1200	1000 x 559/615	700 x 700 <sup>3</sup> 800 x 800 <sup>3</sup> 900 x 900 <sup>3</sup> (only for the seat height)	800 x 800 <sup>3</sup> 900 x 900 <sup>3</sup>	650 x 640 1300 x 640 1950 x 640	700 x 700
-	•	•	-	-	-	-	-
-	-	•	-	-	-	-	-
clear white white aluminium black chrome-plated cayenne red fjord green sand beige	clear white white aluminium black	clear white white aluminium black	clear white black cayenne red fjord green sand beige	clear white white aluminium black polished cayenne red fjord green sand beige	clear white white aluminium black polished	clear white black polished wood (natural/ black/white beech, natural oak)	stainless steel
٠	0	•	۰	•	0	0	only pure white
sweetspot side table	se:assist	se:assist	se:works table	sweetspot table, meet table	se:assist	se:works side table	sopha table

<sup>1</sup> max. load capacity 18 kg, <sup>2</sup> two of the castors lockable, for soft or hard floors, <sup>3</sup> with a rounded corner as an option, <sup>4</sup> Extension dimensions


### Options and accessories



#### Power and data cabling

se:assist tables at sitting height can be optionally equipped with power and data cabling. The cable is guided through the column and can be guided out below the base plate and connected to the available power supply. The round grommets allow the cables to be guided through the table top and have a diameter of 70 mm. A spacious cable tray is available as an option for large tables with boat-shaped table tops.

The cable runs to the table top through the leg column.



#### **Rounded corners**

The square se:assist table top can be ordered with rounded corners as an option.



#### From a single table to a large counter

Using the over easy connecting panels, two or three meet folding tables can be turned into larger table areas in a matter of moments.



### VARIATION AND DIVERSITY

### Individually tailored

Whether classic, elegant or cosy: add-on and side tables are available in a wide variety of colours for the table top and leg frame, which can be combined to suit the area of application and individual preferences.



#### Surface colours

Over 30 colours and decorative wood patterns from the current Sedus collections are available for most desktops. Exceptions: see table on pages 14/15.





More than 30 colours and decorative wood patterns

Almost all table tops are available with a thickness of 19 or 25 mm, and it is possible to choose a different colour for the edge banding of the melamine table tops.

### Leg frame colours

The following frame colours are available for add-on and side tables. Exceptions: see table on pages 14/15.



### VARIATION AND DIVERSITY

## Beautifully designed

### Sedus colour schemes

A harmonious environment contributes significantly to well-being and productivity. Thoughtfully designed furnishings, pleasant material and surface combinations as well as a choice of colour accents optimally complement the overall appearance. The four colour schemes – Smart Balance, Urban Living, Soft Being and Multi Creation – can be used to design working environments and suitable add-on and side tables.

### Do you need support in selection, planning and implementation?

The experts from Sedus Workplace Consulting will make it easy to create the perfect design for your office. From analysing the floor plan and designing the concept to choosing the colours from the suitable colour schemes – everything comes from a single source.

#### **Smart Balance**

light, reduced, calm, structured, functional, technical





### **Urban Living**

comfortable, respectable, elegant, urban, intense, timeless



### Soft Being

gentle, calm, balanced, natural inviting, regenerative



### Multi Creation

motivating, inspiring, creative, dynamic, active, open, free





### SEDUS CONTACT DETAILS

### On site worldwide



### Visit us in one of our showrooms

- Austria: Vienna
- Belgium: Erembodegem-Aalst
- France: Paris
- Germany: Berlin, Dogern, Geseke, Hamburg, Munich, Rhine-Main
- Italy: Cadorago
- Netherlands: Zoetermeer
- Spain: Madrid
- Switzerland: Rickenbach
- United Arab Emirates: Dubai
- United Kingdom: London



Would you like to learn, read and see more about Sedus? Visit us on our social media channels!

# 05.2023 | 84.0223.212 | Subject to change

### "Add-on and side tables

are the optimal addition for bistros, lounge areas and spaces where informal exchange takes place. <sup>??</sup>

Sedus Design Team

www.sedus.com