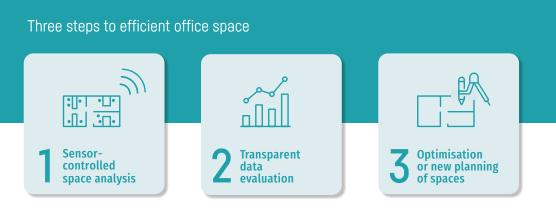




se:connects ANALYTICS

Space efficiency made easy

Analysis, evaluation and optimisation of office space





How do spaces and room concepts have to change after the pandemic?

What desk sharing ratio is appropriate for my company?

How much space do I need to provide for collaboration and interaction?

Which workplaces are most popular with **77** employees and which are hardly used?



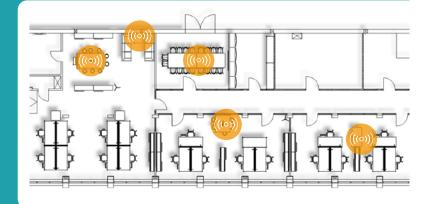
These and other questions can be answered in no time with se:connects analytics.




This is how it works



The experts at Sedus Workplace Consulting accompany you through all phases of se:connects analytics and are your competent contacts at all times. Depending on your individual requirements, you can decide on the level of detail and depth of the services yourself – from analysis to space optimisation or new planning.





Sensor-controlled space analysis

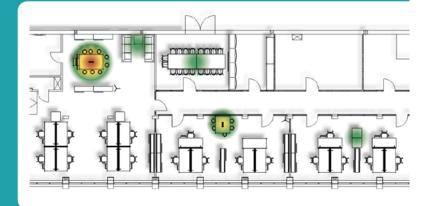


After the Sedus team has surveyed the current situation, they define the spaces and rooms to be analysed and equip them with sensors.

The IoT sensors, which are attached to chairs, desks and upholstered furniture, can then be used to collect usage and occupancy data for the areas. The data collected provides transparency about the current use and occupancy of the rooms.



Plug & Play Our test system includes 50 sensors, 5 gateways and 1 router and can be easily installed by the user without prior knowledge.





2 Transparent data evaluation



All collected usage and occupancy data is collected in a safely protected web portal and visualised in clear dashboards on a daily basis.

Once the analysis phase is complete, you will receive an evaluation of all data from the Sedus experts as well as a non-binding recommendation for action to optimise your space. This gives you a sound basis for decisionmaking for the next steps.

Cebume Stunden	Tanannishe Nuccura	Burburg vs. telephide Nutzurg - General Des Fuel				
2.201 1.309			1.44	Los Loss *		
8,801	1,000					
		1 200 400 400 400 100 100 100 100	2000 2000			
Buchung is tested in the	Name and American	Tenachiche Nutzung im Bachung - rach Devices		a Personancetter		
			1 100000			
Tana and a second second		aphroni 12		244 10		Rectard.
Taxa and Taxa		adventer an				
Sector Sector		and the second s				
Taxa and Annual State		and shading				
Sector Base		and				
Transmission in the second		marrie Sea				
Taure III Bargana		approximate a				
Taxa and Area and		10.0471 B				
Taxa and Barrows		applicant in the				
Taxa and Annual Property lies		Barro 📕				
Table Bar		with shares a				
ani anali n		aphonetic a				
Tank Line and South Party of the		aphonetic and				
and south the second		and double to a				14
Tank in the		Barris Ba				
and south the		automatic a				
without the		Dates Dates				
Taxanti A.		and and a	18			
Transfer Contractory		and shared a	14			
		Barro I				
Theorem in the second s		apply states				
aphonesprin and		Source and				
sphilipper in a set		workstie to a				
approximation in a		Application of a				
Same and Address of the Address of t		aphronic and				
aphoto a p		Barris and				
aphonetic pro-		Marriel a p				
Sandin at a		Number of Street				
States and States						
	Taxa in Taxan	The second secon				









3 Optimisation or new planning



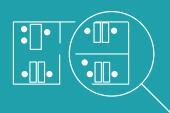
From here on you can decide whether you want to continue working with the collected data and either implement the recommendation for action independently, or delegate optimisation of your space to our planning team.

For a long-term and future-proof office concept, we also recommend a more detailed consulting phase with workshops such as Change Management or New Work by our workplace experts.

Our service packages at a glance

Decide yourself on the level of detail and depth of services

se:connects Analytics services	S	М	
 SURVEY & SENSOR INSTALLATION Review of the current situation in an interview Adoption of the existing floor plan Determination of the areas and rooms to be analysed and allocation of IDs Sensor installation (for package S: by the customer) 	I		
 MEASUREMENT & EVALUATION Evaluation of the measurements Visualisation of the collected data using dashboards, e.g. in the form of heat maps Presentation of a recommendation for action 	•	Ø	Ø
 PLANNING & DESIGN Creation of a new space and furnishing concept based on the analysis data Alignment of working and communication styles with the required user needs Look&Feel presentation with 2D and 3D images 	\mathbf{x}	Ø	
 WORKPLACE CONSULTING Professional advice on individual office concepts with various workshop modules: Leadership and Discovery workshops Change Management / New Work 	×	⊗	Ø
 VIRTUAL TOUR Virtual planning tour of the new office (with VR/AR technology) 	\mathbf{x}	\bigotimes	
	test now	<u>Enquire</u>	Enquire



Discover the advantages of se:connects analytics

- Quick, clear facts in well-structured dashboards (e.g. conference room occupancy or frequently booked times/days).
- Effective instrument for optimising spaces and rooms and increasing their efficiency in the long term
- Argumentation aid for planning space reductions
- Optimal scheduling of maintenance work/cleaning cycles
- Reduction of additional space costs through use-optimised power cycling, for example, of air conditioning or light
- Professional support from the Sedus Workplace Consulting Team and external partners
- Future-proof office and space concept (e.g. also "postpandemic solutions")

Contact our experts at se:connects analytics

Sedus Workplace Consulting Phone +49 171 886 0764 Planung-Beratung@sedus.com Martin Stiebeling Head of Digital Services Phone: +49 152 2751 0926 MartinStiebeling@sedus.com

Leyla Acik

Key Account Manager Smart Office Phone: +49 152 0932 3037 <u>leylaacik@sedus.com</u>



The in-house team of international experts such as architects, interior designers, engineers and workplace specialists is looking forward to supporting you.